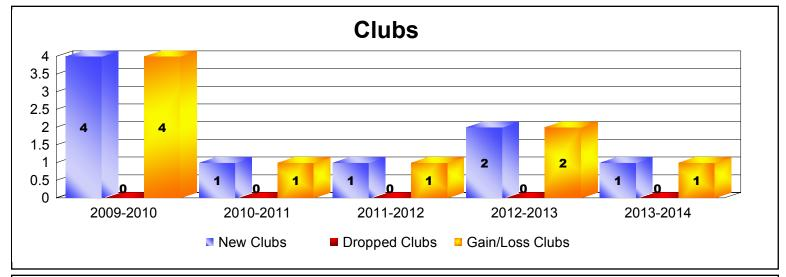
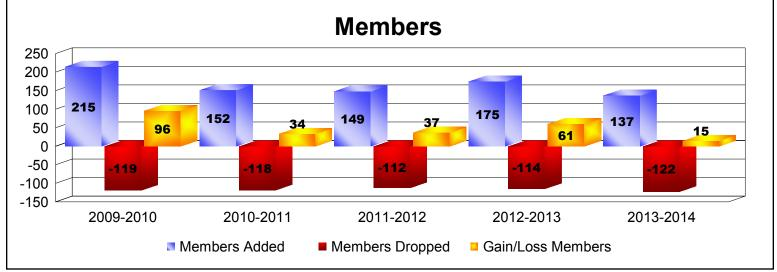
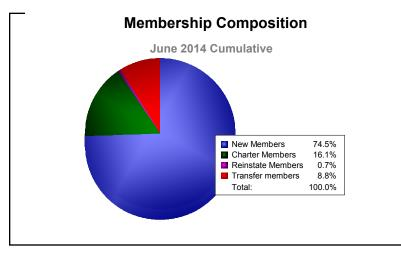
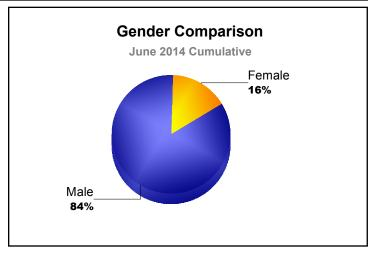
District 111RS As of June 2014 Cumulative

Year	New Clubs	Dropped Clubs	Gain/ Loss Clubs	New Members	Charter Members	Reinstate Members	Transfer Members	Total Member Added	Total Members Dropped	Gain/ Loss Members
2009-2010	4	0	4	107	92	5	11	215	-119	96
2010-2011	1	0	1	108	27	7	10	152	-118	34
2011-2012	1	0	1	105	29	2	13	149	-112	37
2012-2013	2	0	2	110	55	1	9	175	-114	61
2013-2014	1	0	1	102	22	1	12	137	-122	15
Average	2	0	2	106	45	3	11	166	-117	49









MBR0065 Page 1 of 1 9/2/2014 12:31:26PM